

We're Everywhere It Matters...



ST150 & ST150R


Silicon Based Thermopile Detector

Features: A single-channel silicon-based thermopile that delivers a very low Temperature Coefficient of Responsivity of -0.04%/°C with a high output voltage and a quick time constant of 42ms. This Low-cost detector comes in a TO-5 package. This detector has a very short thermal shock response to ambient temperature change.

Options: 1) See <u>Standard Windows and Filters</u> for list of optical filter options. **2) ST150R** version offers a low-cost (20% tolerance) poly-silicon resistor to be used as a PTC thermistor. **3)** Internal $30k\Omega$ 5% NTC chip thermistor provides ambient package temperature measurement. See <u>Thermistor Options</u> p/n: DC-4005. **4)** Internal aperture precisely defines active area for applications with FOV and/or spot size requirements. See <u>Aperture Options</u> for available sizes. See <u>Thermopile</u> Configuration Table for more options.

Applications: Excellent for gas analysis, fire detection, and non-contact temperature measurement.

Benefit: High output and low cost with larger 1.5mm x 1.5mm active area.



Detector circuit overlay



ST150

Technical Specifications

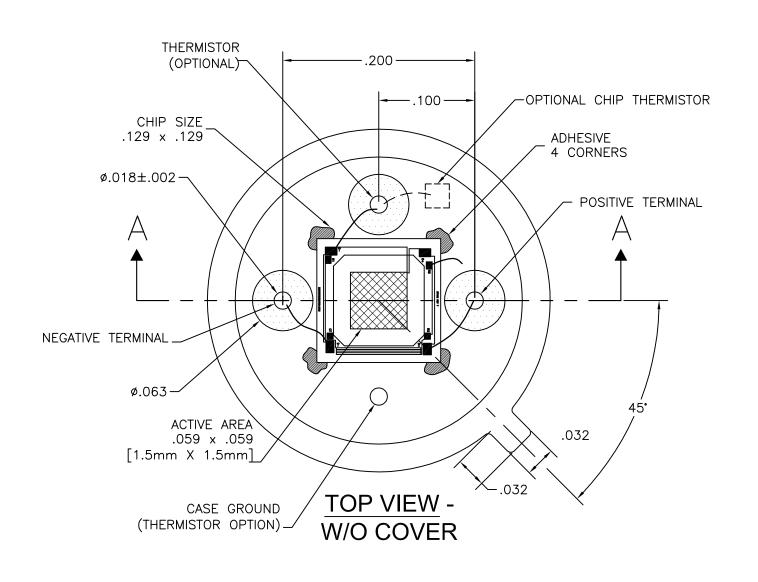
Specifications apply at 23°C with KBr Window and Nitrogen encapsulating gas

Parameter	Min	Typical	Max	Symbol	Units	Comments		
Active Area size		1.5 x 1.5		AA	mm	Hot junction size, per element.		
Element Area		2.25		Α	mm ²			
Number of Junctions	120				Per element.			
Number of Channels	1				Per detector package.			
Output Voltage	250	285	320	Vs	μV	DC, H=330μW/cm ² (3)		
Signal-to-Noise Ratio	6185	8196	9,819	SNR	√Hz	DC, SNR=V _s /V _n		
Responsivity	33.7	38.4	43.1	R	V/W	DC, R=V ₈ /HA (2)		
Resistance	65	74	100	R	kΩ	Detector element		
Temperature Coefficient of $ {\mathfrak R} $		04			%/°C	Best linear fit, 0° to 85°C (1)		
Temperature Coefficient of R		.086			%/°C	Best fit, 0° to 85°C (1)		
Noise Voltage	32.6	34.8	40.4	Vn	nV/√Hz	V _n 2=4kTR		
Noise Equivalent Power	0.76	0.90	1.20	NEP	nW/√Hz	DC, NEP= V _n HA/V _s (2)		
Detectivity	1.25	1.66	1.99	D*	108cm√Hz/W	DC, D*= $V_s/V_n H\sqrt{A}$ (2)		
Time Constant		42		Т	ms	Chopped, -3dB point (1)		
Field of View	57°/103°		FOV	Degrees	See Assembly Drawings for FOV Description.			
Package Type	TO-5,				Standard package hole size: Ø.150"			
Operating Temperature	-50		100	Ta	°C	Short durations to 125°C possible		
ST150R Thermistor Option	50	62	80	R⊤	kΩ	PTC Poly-Silicon resistor on detector die.		
ST150R Thermistor Temperature Coefficient of R	.107	.086	.113		%/°C	$\Delta R/(R\Delta T),$ Best fit, 0° to $85^{\circ}C$ (1)		

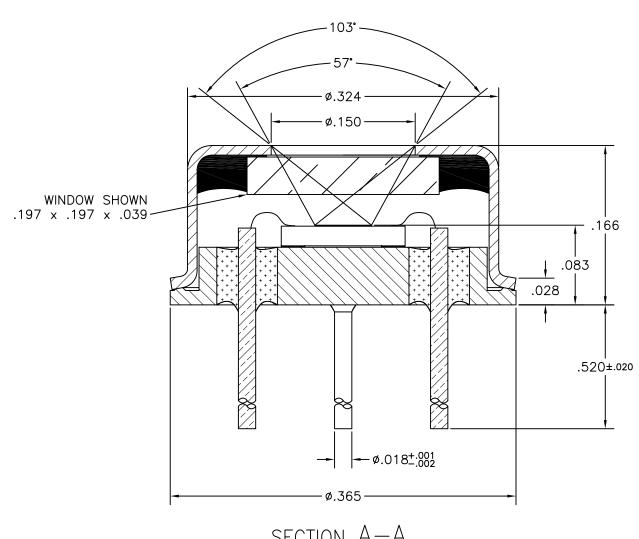
<u>General Specifications</u>: Flat spectral response from 100nm to > 100 μ m. Linear signal output from 10-6 to 0.1W/cm². Maximum incident radiance 0.1W/cm², damage threshold \geq .5W/cm²

Notes: (1) Parameter is not 100% tested. 90% of all units meet these specifications. (2) A is detector area in cm². (3) Test Conditions: 500K Blackbody source; Detector active surface 10cm from 0.6513cm Diameter Blackbody Aperture.

8519 rev X Update: 5/24/16 Information subject to change without notice



UNLESS OTHERWISE SPECIFIED, ALL DIMENSIONS ARE IN INCHES.				EXTER	RF	SEARCH (CENT	FR Inc	
TOLERANCES	TOLERANCES ARE:			_/\ L \	· \ L \	3E/((\O)) \		LIX, 111C.	
FRACTIONS ±			7300 Huron River Dr., Dexter, MI 48130, ph. 734-426-3921 fax 734-426-5090						
.XXX ± .005			ASSEMBLY, ST150, TO-5 RW,						
APPROVALS DATE									
DRAWN:	DLJ	8/23/16	NO WELL HEADER, TOP VIEW						
CHECKED:			SIZE:	SCALE:		DWG. NO.	REV.	PAGE:	
			ΙΔ	10" = 1"	,	1387.1	A	1 OF 2	
ENGINEERED:			<i>,</i> ,			1.007.11			
			DRC PART NO.		M	MATERIAL:		FINISH:	
APPROVED:									



SECTION A-A

UNLESS OTHERWISE SPECIFIED, ALL DIMENSIONS ARE IN INCHES.			DF	XTFR	RF	SEARCH	CF	NT	FR Inc
TOLERANCES ARE:			DEXTER RESEARCH CENTER, Inc.						
FRACTIONS ±	.XX ± .01 ±		7300 Huron River Dr., Dexter, MI 48130, ph. 734–426–3921 fax 734–426–5090						
.XXX ± .005 APPROVALS DATE			ASSEMBLY, ST150, TO-5 RW,						
DRAWN:	DLJ	5/24/13	N) WELL	HE	ADER, C			SECTION
CHECKED:			SIZE:	SCALE:		DWG. NO.		REV.	PAGE:
ENGINEERED:			Α			1387.2		В	2 OF 2
			DRC PART NO. M		MATERIAL:		FINISH:		
APPROVED:									

NOTE: SOME ITEMS NOT SHOWN FOR CLARITY